

TCCAGE3MHR096-C | DATASHEET

High resolution multi mirror system for 1.1"sensors, C-mount











SPECIFICATIONS

Optical specifications

Magnification		0.153
Image size ¹	(mm x mm)	14.2 x 10.4
FOV (diameter x height)	(mm x mm)	16.0 x 68.0
Max sensor size		1.1"
wf/N ²		16

Mechanical specifications

-		
Mount		С
Phase adjustment ⁵		Yes
Length	(mm)	347.0
Width	(mm)	179.0
Height	(mm)	441.1
Mass	(g)	6958

Environment

Operating temperature	(°C)	0-40
Storage temperature	(°C)	0-50
Operating relative humidity	(%)	20 - 85, non-condensing
Installation		Indoor use only

Risk group (CEI EN 62471:2010) Exempt

KEY ADVANTAGES

90° lateral imaging

the 4 orthonormal views allow visualization of object features that are hidden when looked at from the top

Long and thin object inspection

the characteristic aspect ratio of the four image segments perfectly fits long and thin objects

Built-in illumination

the device also incorporates two different light sources, for back and direct illumination

Suitable for measurement

the telecentric optics makes this module perfect for any multiplemeasurement application.

TCCAGE is an integrated optomechanical system designed to fully inspect and measure parts from the side without any need of rotation. Four orthonormal views of an object are provided by a bitelecentric lens through an array of mirrors.

- ¹ Sensors with different dimensions may cause incomplete images
- ² Working f/N: the real f/N of a lens in operating conditions.
- 3 Tolerance \pm 2 %.
- ⁴ Drop to 50% intensity @ 25°C.
- ⁵ Indicates the availability of an integrated camera phase adjustment

COMPATIBLE PRODUCTS

Full list of compatible products available here.



A wide selection of innovative machine vision components.



Electrical specifications of coaxial light

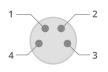
Light color, peak wavelength		white, 6300K
Supply voltage ³	(V)	24
Max continuous current	(W)	620
Typical pulse voltage	(V)	36
Max pulse current	(A)	6.2
Peak power consumption	(W)	14.9
Max duty cycle	(%)	10
Max pulse duration	(ms)	10
Estimated MTBF ⁴	(hours)	20000
Cable length	(mm)	-
Connector		M8
Included cables		CB244P1501

Electrical specifications of ring light

Light color, peak wavelength		white, 6300K
Supply voltage ³	(V)	24
Max continuous current	(W)	90
Typical pulse voltage	(V)	36
Max pulse current	(A)	0.27
Peak power consumption	(W)	2.2
Max duty cycle	(%)	10
Max pulse duration	(ms)	10
Estimated MTBF ⁴	(hours)	20000
Cable length	(mm)	1
Connector		Flying leads
Included cables		

Included cables

COAXIAL LIGHTING PINOUT



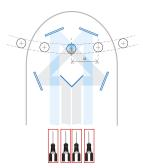
Pin	Function	Cable color
1	-	Yellow/Green
2	Ground	Black
3	=	Blue
4	+24 V	Brown

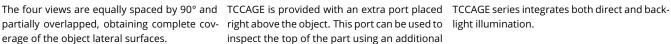
RINGLIGHT PINOUT

Function	Cable color
LED +	Red
LED -	White

Device side

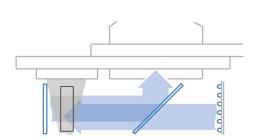
WORKING PRINCIPLE AND ADDITIONAL INFO



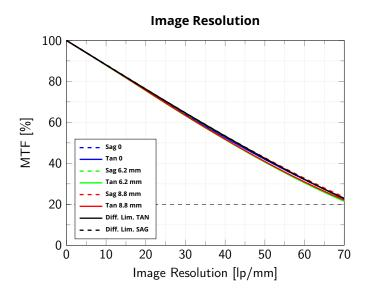


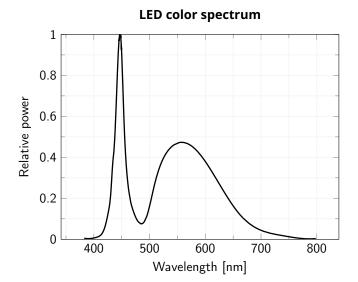


inspect the top of the part using an additional lens and camera system.









Modulation Transfer Function (MTF) vs. Image Resolution, wavelength range $486\ nm$ - $656\ nm$ from the centre to to the corner of images sensor