


# S75 Brick Light SPOTLIGHT



The S75 Brick Light Series is a spot light that features a built-in smart driver. NPN or PNP trigger signals can be used to control the on/off input of the light. Intensity of the light can be controlled via 1–10VDC analog signal line or by adjusting the built-in manual potentiometer. Heat is dissipated through the aluminum backplate, which allows the S75 Brick Light Series to be run at a higher intensity.

## S75 HIGHLIGHTS

Warranty Tested Compliant
10 IEC CE
YEAR 62471 ROHS

Rated IP 50

Connector 5-PIN M12

- ✓ High-impact injection molded housing
- ✓ Built-in potentiometer for physical intensity limiting
- ✓ Built-in status indicators
- ✓ Smallest profile brick light



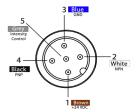
# **SPECIFICATIONS**

Electrical Input	24 VDC +/- 5%	
Input Current	Max. 400 mA	
Input Power	Max. 9.6 W	
PNP Trigger	2.8 mA @ 4VDC   8.8 mA @ 12VDC   17.6 mA @ 24VDC	
NPN Trigger	14.4 mA @ Common (0VDC)	
Trigger Input	PNP > +4 VDC (24 VDC max.) to activate <u>or</u> NPN ≥ GND <1VDC to activate (not both)	
Strobe Duration	Min. 30 µs   Max. ∞	
Strobe Trigger Latency	10 µs	
Power Indicator	Turns green when powered up	
Status Indicators	Strobe indicator will turn yellow when on	
Intensity Limit	270° turn-pot. Turn clockwise to increase intensity limit.	
Analog Intensity	The output is adjustable from 10% - 100% of intensity limit by a 1 - 10 VDC signal.  Jumpering pin 5 to pin 1 will provide maximum intensity	
Connection	5-pin M12 connector	
Operating Temperature	-10° to 40° C (14° to 104° F)   RH max 80% non-condensing humidity	
Storage Temperature	-20° to 70° C (-4° to 158° F)   RH max 80% non-condensing humidity	
IP Rating	IP50	
Weight	~0.34 lbs   ~370 g	
Compliances	CE, IEC 62471, RoHS	
Warranty	10 years <sup>1</sup>	

<sup>&</sup>lt;sup>1</sup>See SmartVisionLights.com/warranty for details

# WIRING CONFIGURATION

## **CONTINUOUS OPERATION MODE**



Pin layout for light (Male Co	onnector)
-------------------------------	-----------

Pins	Function	Signal	Wire Color
1	Power In	+24VDC	BROWN
2	NPN	Sinking Signal	WHITE
3	GND	Ground	BLUE
4	PNP	Sourcing Signal	BLACK
5	Intensity Control	1-10VDC	GREY*

For proper light function, apply either a PNP or NPN signal, not both.

Failure to supply light with correct input current will result in inconsistent lighting behavior.

(see Product Specifications for requirements)

For maximum intensity, tie pin 5 to pin 1 at +24VDC.

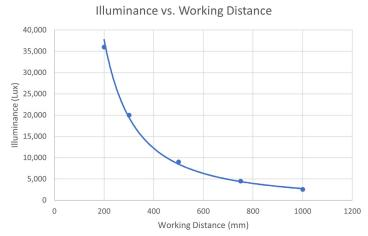
For continuous mode: PNP (pin 4) can be tied to +24 V DC (pin 1) or NPN (pin 2) can be tied to Ground (pin 3).



# LIGHTING PATTERNS

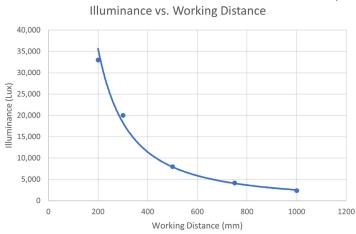
The S75 is recommended to be used at a working distance between 200 mm to 1000 mm. Illuminance values taken on white light - 5700K

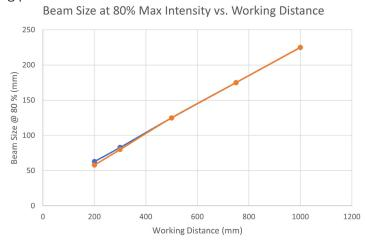
## Standard (14°) lighting patterns





## Wide (30°) lighting patterns



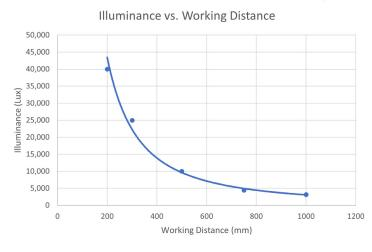


Beam Size Y (mm)

Beam Size X (mm)

Beam Size X (mm)

Line (10° x 50°) lighting patterns

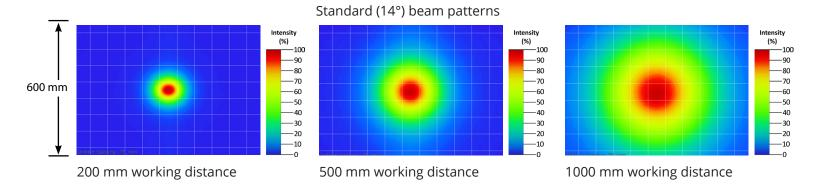


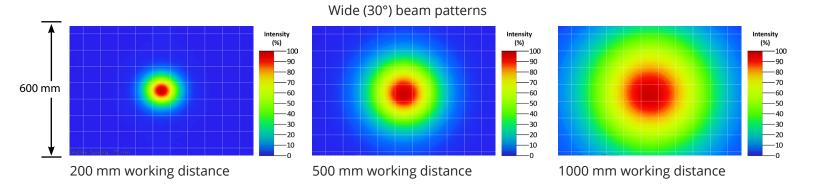


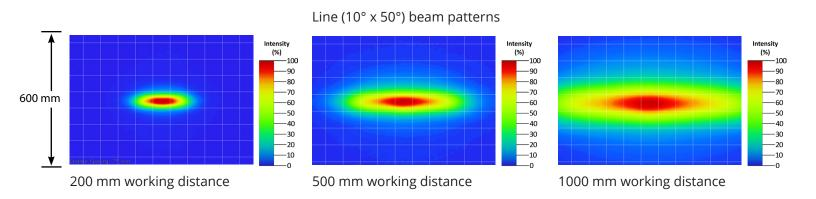


## **BEAM PATTERNS**

The S75 is recommended to be used at a working distance between 200 mm to 1000 mm. Illuminance values taken on white light - 5700K









## **LENS OPTICS**

#### NARROW (Standard)

Narrow, 14° angle-cone lenses are standard. Standard lenses create a narrow beam of illumination and are used for long working distances.

#### WIDE

Wide, 30° angle-cone lenses create a large area of illumination. They create a floodlight effect and can be used for short working distances.



#### LINE

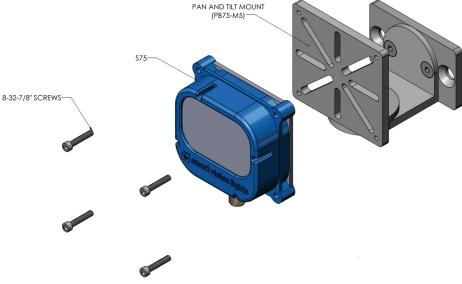
Line, with a 10° width and a 50° fan angle, projects a thin, narrow beam of illumination.



# **MOUNTING**

Mounting options on the S75 Series of Brick Light include four holes. See Accessories for additional mounting options.

Example of the S75 using the Pan and Tilt Mount (**Part Number: PB75-M5.**)



## **EYE SAFETY**

According to IEC 62471: 2006. Full documentation available upon request with purchase of product.

## Notice

**Exempt Group:** No photobiological hazard to eyes or skin even for continuous, unrestricted use. Applicable for wavelengths 625, 850, and 940.

#### Caution

**Risk Group 1:** Possibly hazardous optical radiation emitted from this product. Do not stare at operating lamp. May be harmful to eyes. Safe for most applications except prolonged exposure. Applicable for wavelengths 470, 505, 530, and WHI.

#### Warning

**Risk Group 2:** UV emitted from this product. Eye or skin irritation may result from exposure. Use appropriate shielding. Does not pose optical hazard if aversion responses limit exposure. Applicable for wavelength 365 and 395.



# **ILLUMINATION**

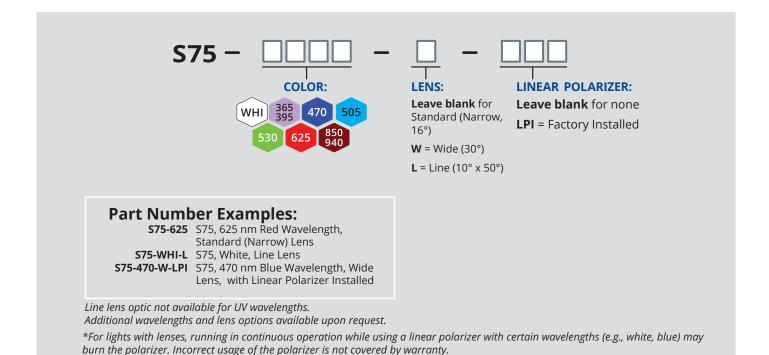
The S75 works best for:







# **PART NUMBER GUIDE**



# **ACCESSORIES**





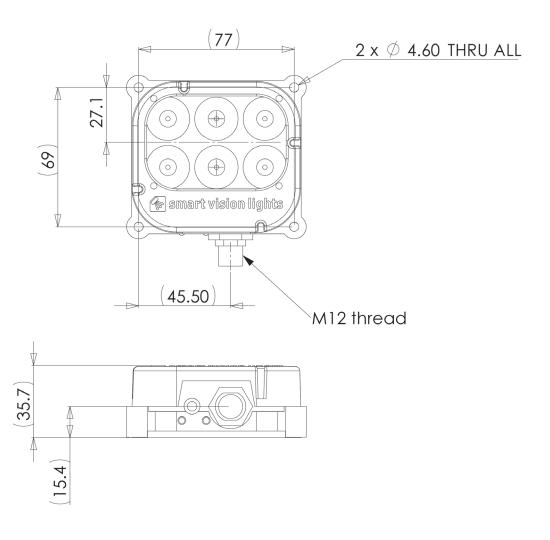
Linear Polarizer		
Description	Part Number	
Linear Polarizer for S75	S75-LP	
Lifted 1 Oldfizer for 373	J 373-LI	

Diffuser			
Description	Part Number		
Diffuser Kit for S75	S75-DKIT		



# **PRODUCT DRAWINGS**

\*CAD files available on our website Drawings are in mm



## **GLOSSARY**

This glossary covers all Smart Vision Lights product families; some content in this section may not apply to this specific light.

## **TERMINOLOGY**

**Continuous Operation** The light stays on continuously.

OverDrive™ Integrated driver that produces a high-current strobe to the LEDs to drive them beyond their nominal continuous operation output.

Multi-Drive™ Integrated driver that combines continuous operation and OverDrive™ strobe mode

NanoDrive™ Integrated driver that provides fast switching where the light can go from off to on in less than 500 ns.

Built-in Driver The driver contained within the light that controls the current to the LEDs and provides PNP, NPN, and analog dimming controls.

SmartVisionLink™ Integrated feature that enables lighting control through the Bluetooth module and app.

Camera to Light Connect the light directly to the camera, without the need for additional controllers or equipment.

**Polarizers** Filters that reduce reflections on specular surfaces.

**Diffusers** Widens the angle of emission by scattering light in all directions.

Pattern Area Lighting Modulated lighting pattern placed over a backlight's surface used to enhance defect detection on transparent and glossy surfaces

**SafeStrobe** Limiter to keep the light in safe working parameters.

**Direct Connect** Connect lights in a series without the use of cables.

**Daisy Chain** Connect lights in a series with the use of cables.

Dark Field

Direct

Diffuse Panel

### TYPES OF ILLUMINATION



**Bright Field** 



"Light Tent"



Radial



Backlight

## **COMMON COLOR / WAVELENGTHS LEGEND**

Wavelengths options range from 365 nm to 1650 nm.\* Additional wavelengths available for many light families.



\*See Part Number section for this light's available standard wavelengths.



Shortwave Infrared LEDs are available in 1050 nm, 1200 nm, 1300 nm, 1450 nm, 1550 nm, and 1650 nm.\*

\*Check Part Number section to see if **this light** is available in SWIR wavelengths.





ISO 9001:2015 Certified QMS