

SXA30Prox Light SPOTLIGHT ADJUSTABLE LENS

PRODUCT DATA SHEET



Warranty 2 YEAR Compliant IEC 62471

Cempliant CE RoHS Rated IP 50

Connector 5 PIN M12

PRODUCT HIGHLIGHTS

- ✓ Telescoping lens allows the projected spot to be set to desired size
- √ 5-pin M12 quick connect
- ✓ Built-in driver
- √ 30 mm barrel style housing





PRODUCT DESCRIPTION

The SXA30 Series of Adjustable Spot Lights features an adjustable length lens allowing for the projected spot to be set to a desired size, without having to adjust the position of the entire light. The SXA30 Series also offers a completely homogeneous light pattern at any recommended working distance for a very define and even projected spot. NPN or PNP strobe triggers can be used to control the pulse of the light. Intensity of the light can be controlled via 1–10VDC remote analog signal. The versatility of the SXA30 Series and its convenient mounting options make this light the ideal spot light.



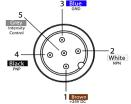
PRODUCT SPECIFICATIONS

Electrical Input	24 V DC +/- 5%		
Input Current	Max. 200 mA		
Input Power	Max. 5 W		
PNP Trigger	2.8 mA @ 4VDC 8.8 mA @ 12VDC 17.6 mA @ 24VDC		
NPN Trigger	14.4 mA @ Ground (0VDC)		
Trigger Input	PNP > +4 VDC (24 VDC max.) to activate or NPN ≥ GND <1VDC to activate (not both)		
Continuous Mode	Connect pin 5 to 1-10 VDC (10 - 100% output); 24 VDC (Max)		
Power Indicator	Turns green when powered up		
Status Indicator	Strobe indicator will turn red when on		
Analog Intensity	The output is adjustable from 10%–100% of brightness by a 1–10VDC signal.		
	(Jumpering pin 5 to pin 1 will provide maximum intensity)		
Connection	5-pin M12 connector		
Operating Temperature	-10° - 40° C (14°-104° F) RH max 80% non-condensing humidity		
Storage Temperature	-20° - 70° C (-4°-158° F) RH max 80% non-condensing humidity		
IP Rating	IP50		
Weight	~320g		
Compliances	CE, RoHS, IEC 62471		
Warranty	2 years*		

^{*}See SmartVisionLights.com/warranty for details



WIRING CONFIGURATION



Pins	Function	Signal	Wire Color
1	Power In	+24VDC	BROWN
2	NPN	Sinking Signal	WHITE
3	GND	Ground	BLUE
4	PNP	Sourcing Signal	BLACK
5	Intensity Control	1– 10VDC	GREY*

^{*} Some cables use green/yellow for 1-10V adjustment

For proper light function, apply either a PNP or NPN signal, not both.

Failure to supply light with correct input current will result in inconsistent lighting behavior.

(see Product Specifications for requirements)

Pin layout for light (Male Connector)



RESOURCE CORNER

Additional resources available on our website including CAD files, videos and application examples.

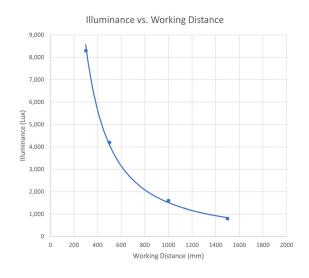


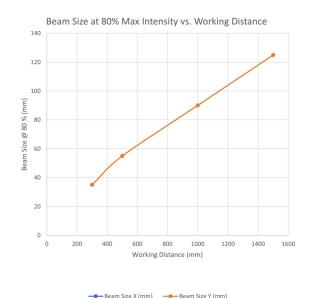


LIGHT PATTERNS

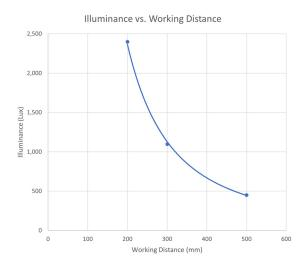
Smart Vision Lights recommends the SXA30 be used at a working distance between 500 mm and 4000 mm

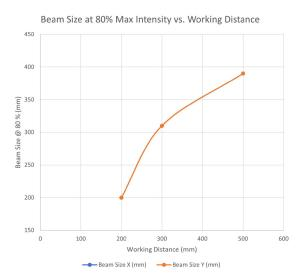
LIGHTING PATTERN FOR THE SXA30 Fully Extended Lens







LIGHTING PATTERN FOR THE SXA30 Fully Retracted Lens

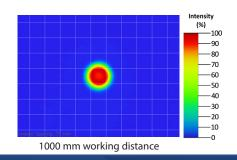




BEAM PATTERN FOR THE SXA30 Fully Extended Lens





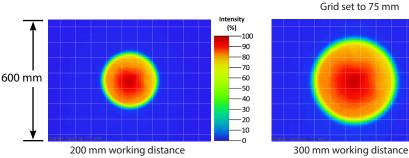


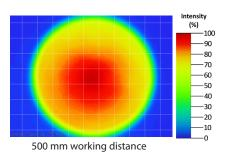




LIGHT PATTERNS (CONTINUED)

BEAM PATTERN FOR THE SXA30 Fully Retracted Lens

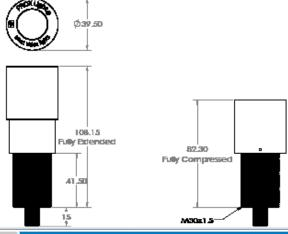






PRODUCT DRAWING

CAD files available on our website. Dimensions are in mm.





ILLUMINATION

SXA30 series of Prox Lights works best for:

-100

-90

-80

-70

-60

-50

-40

-30

-20

-10





Bright Field

Projector



EYE SAFETY

According to IEC 62471:2006. Full documentation upon request with purchase of product.



Notice

Exempt Group: No photobiological hazard to eyes or skin even for continuous, unrestricted use. Applicable for wavelengths: 625, 850, and 940.

Caution

Risk Group 1: Possibly hazardous optical radiation emitted from this product. Do not stare at operating lamp. May be harmful to eye. Safe for most applications except prolonged exposures. Applicable for wavelengths: 470, 505, 530, and WHI.

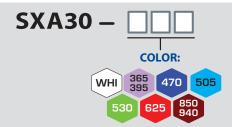
Caution

Risk Group 2: UV emitted from this product. Eye or skin irritation may result from exposure. Use appropriate shielding. Does not pose optical hazard if aversion responses limit exposure. Applicable for wavelengths: 365 and 395.





PART NUMBER



Part Number Example:

SXA30-625 SXA30, 625 nm Red Wavelength

Additional wavelengths options available upon request




ADJUSTING LENS

The telescoping lens can be adjusted by first loosening the M2 locking screw, followed by either extending or retracting the lens housing to desired position. Once lens is set to desired position, tighten M2 locking screw.

Fully Extended



Fully Retracted



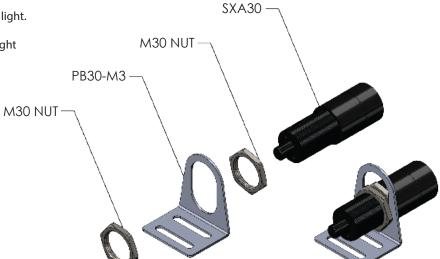


MOUNTING

Two M30 nuts for mounting are included with the light.

Example of the SXA30 shown using the Slotted Right Angle mount (**Part Number: PB30-M3**).

See accessories for additional mounting options.





ACCESSORIES





Description Part Number Slotted Right PB30-M3	Мог	ınt
Slotted Right PB30-M3		
	Description	Part Number
Aligie	Slotted Right Angle	PB30-M3







GLOSSARY

This glossary covers all Smart Vision Lights product families; some content in this section may not apply to this specific light.

TERMINOLOGY

OverDrive™ Lights include an integrated high-pulse driver for complete LED light control.

Continuous Operation Lights stay on continuously.

Multi-Drive™ Combines continuous operation and OverDrive™ strobe (high-pulse operation) mode into one easy-to-use light.

Built-In Driver The built-in driver allows full function without the need of an external controller.

Camera to Light Connecting the light directly to the camera, without the need for additional controllers or equipment.

Polarizers Filters that reduce reflections on specular surfaces.

Diffuser Used to widen the angle of light emission, reduce reflections, and increase uniformity.

TYPES OF ILLUMINATIONS



Projector















COLOR/WAVELENGTHS LEGEND

Wavelengths options range from 365 nm to 1550 nm. *Additional wavelengths available for many light families.*



*See Part Number section for $\underline{this\ light's}$ available standard wavelengths.

